

Carbon Footprint and Energy Audit



Confederation of Indian Industry 125 Years - Since 1895

S
トラ
H

Acknowledgment

Executive Summary

Carbon Footprint & Opportunities for Improvement

7 Conclusion



Acknowledgement



N Muthusezhiyan Principal Counsellor



Confederation of Indian Industry 125 Years: 1895-2020

CII – Sohrabji Godrej Green Business Centre Survey No. 64, Kothaguda Post, Near HITEC City, Ranga Reddy Dist., Hyderabad - 500 084, INDIA Tel: +91-40-44185111 Fax: 91-40-44185189

Email: envirogbc@cii.in

Website: www.greenbusinesscentre.com

05 January 2021

Carbon footprint and energy audit at Vidya Jyothi Institute of Technology

CII – Sohrabji Godrej Green Business Centre (CII – Godrej GBC) acknowledges with thanks the cooperation extended to the CII team for completing the study at Vidya Jyothi Institute of Technology (VJIT).

The interactions and deliberations with VJIT team were exemplary and the whole exercise was thoroughly a rewarding experience for CII. We deeply appreciate the interest, enthusiasm, and commitment of VJIT team towards environmental sustainability.

We are sure that the recommendations presented in this report will be implemented and the VJIT team will further improve their environmental performance.

Kind regards,

Yours sincerely,

N Muthusezhiyan

Principal Counsellor



Executive Summary

The growth of countries across the world is leading to increased consumption of natural resources. There is an urgent need to establish environmental sustainability in every activity we do. In a modern economy, environmental sustainability will play a critical role in the very existence of an organization.

An educational institution is no different. Built environment, especially an educational institution, has a considerable footprint on the environment. Impact on the environment due to energy consumption, water usage and waste generation in an educational institute is prominent. Therefore, there is an imminent need to reduce the overall environmental footprint of the institution.

As an Institution of higher learning, Vidya Jyothi Institute of Technology (VJIT) firmly believes that there is an urgent need to address the environmental challenges and improve their environmental footprint.

True to its belief, VJIT has implemented few projects such as 100 kW solar roof top and LED lamps for lighting. CII team congratulates VJIT team for their efforts.

Keeping VJIT's work in energy efficiency, CII recommends the following to be taken by the competent team at VJIT:



Work towards achieving carbon neutrality: INDC puts emphasis on creating an additional carbon sink of 2.5 to 3 billion tonnes of CO2 equivalent through additional forest and tree cover by 2030. Presently, VJIT's net carbon emission is 474.90 MT CO2e. VJIT should focus on energy efficiency, renewable energy and carbon sequestration as tools that will enable them to offset the present carbon emissions and achieve carbon neutrality.

Installation of solar rooftop: VJIT has already installed 100 kW of solar PV. We congratulate VJIT for their excellent efforts. Renewable energy plays a very important role in improving the environmental footprint of an organization. By increasing the share of renewable energy in VJIT's energy portfolio, the overall carbon footprint of the college can be reduced. Presently, based on the roof area available at VJIT campus, 25 kW of solar rooftop can be installed. This will result in generation of 26500 units of electricity annually ultimately resulting in 45% of renewable energy share in VIPW portfolio. Renewable share will also reduce the 29.93 MT CO2e.

Installation of biogas plant: Presently, sewage water is being let out to the drain without treatment. An opportunity exists to generate biogas from the untreated sewage water and use the generated biogas to substitute LPG used in the college. In 2019, VJIT had used 3.42 MT of LPG. By generating biogas from sewage water, about 1.875 MT of LPG can be replaced which will result in carbon savings of 5.59 MT CO2e.

Improve energy efficiency of the college: It is recommended to adopt latest energy efficient technologies for reducing energy consumption in fans, lighting, and air conditioners. We recommend the following projects to be implemented at the earliest:



- Replace 5 star 80W ceiling fans with energy efficient BLDC fans of 30W
- Replace conventional 40W tube lights with LED lights of 15W
- Install air conditioners energy savers to save energy in spilt air conditioners



Carbon Footprint and Energy Audit

Vidya Jyothi Institute of Technology (VJIT) and CII are working together to identify opportunities for improvement in energy efficiency and carbon reduction. This report highlights all the potential proposals for improvement through the audit and analysis of the data provided by VJIT for lighting, air conditioning, ceiling fans and biogas potential.

The report also details the carbon emissions from college operation. For carbon emissions, scope 1 and scope 2 emissions are calculated from the data submitted by VJIT. The report emphasizes on the GHG emission reduction potential possible through reduction in power consumption.

Submission of Documents

Carbon footprint and energy audit at VJIT was carried out with the help data submitted by VJIT team.

VJIT team was responsible for collecting all the necessary data and submitting the relevant documents to CII for the study.

Carbon Footprint and Energy Audit

Data submitted and collected during the visit was used to calculate carbon footprint of the campus and assess energy consumption and finally provide necessary recommendation for environmental improvement.



<u>Note</u>

Carbon footprint and energy audit are based on the data provided by VJIT team and discussions CII team had with VJIT team. The scope of the study does not include the exclusive verification of various regulatory requirements related to environmental sustainability.

CII has the right to recall the study, if it finds (a) major violation in meeting the environmental regulatory requirements by the location and (b) occurrence of major accidents, leading to significant damage to ecology and environment.



OPPORTUNITIES FOR IMPROVEMENT

As a part of the overall environmental improvement study at VJIT, carbon footprint calculations were also carried out. The objective of calculating the carbon footprint of the campus is find the present level of emissions from campus operation and what initiatives that the VJIT can take to offset the emissions. By offsetting the emissions, the college can become carbon neutral in the future by adopting energy efficient processes, increase in renewable energy share and tree plantation.

Carbon footprint calculations:

To help delineate direct and indirect emission sources, improve transparency, and provide utility for different types of organizations and different types of climate policies and business goals, three "scopes" (scope 1, scope 2, and scope 3) are defined for GHG accounting and reporting purposes.

For calculating carbon footprint of the campus, Scope 1 & Scope 2 emissions are being considered. Since day scholars use college provided transportation and hostelers stay in campus, Scope 1 and Scope 2 are the highest contributor to overall emissions. For this reason, Scope 3 is not being calculated.

Scope 1: Direct GHG Emissions

Direct GHG emissions occur from sources that are owned or controlled by the company, for example, emissions from combustion in owned or controlled DG sets, canteen, vehicles, etc.; emissions from chemical production in owned or controlled process equipment. Direct CO2 emissions from the combustion of biomass shall not be included in scope 1 but reported separately.



VJIT Scope 1 emissions for 2019:

Sources of Scope 1 emissions in VJIT:

- 1) Diesel used for DG Set
- 2) LPG used for canteen, hostel, and lab

S No	Fuel Type	Description	Activity Data	Units	Emission Factor	Units	CO2 eq. Emissions	Units
1	Diesel	College bus	84.00	KL	2.64	T CO2/KL	221.76	Tons
2	LPG	LPG for canteen and hostel	3.42	MT	2.98	T CO2/T	10.19	Tons

Total Scope 1 emissions of VJIT : 232 Tons (for year 2019)



Scope 2: Electricity Indirect GHG Emissions

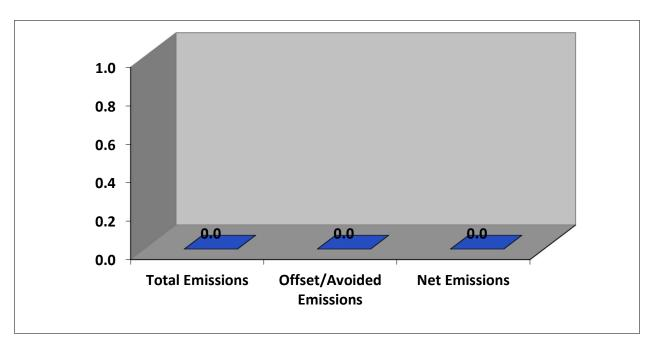
Scope 2 accounts for GHG emissions from the generation of purchased electricity consumed by a company. Purchased electricity is defined as electricity that is purchased or otherwise brought into the organizational boundary of the company. Scope 2 emissions physically occur at the facility where electricity is generated.

VJIT Scope 2 emissions for 2019:

Electricity purchased from grid : 296261 units

Renewable energy generated : 164250 units

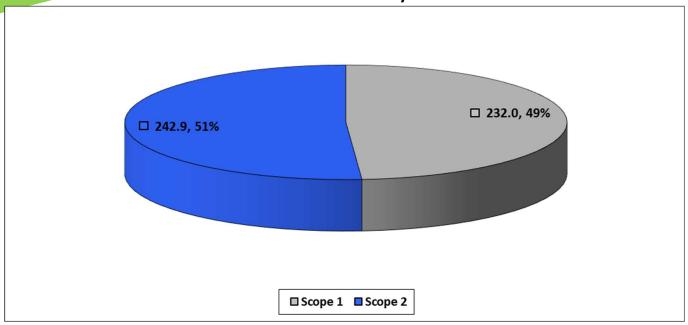
Scope 2 Breakup



Total Emissions	377.6	MT CO2 eq.
Offset/Avoided Emissions	134.7	MT CO2 eq.
Net Emissions	242.9	MT CO2 eq.



GHG Emission Summary of VJIT



Scope 1	232.0	MT CO2 eq.
Scope 2	242.9	MT CO2 eq.
Total	474.9	MT CO2 eq.



Develop a roadmap to increase contribution of renewable energy in the overall energy consumption

To have a continued focus on increasing renewable energy utilization to 100% which will also lead to reduction in GHG emissions, it is suggested to develop a detailed roadmap on RE utilization. The roadmap should broadly feature the following aspects -

- Renewable energy potential of VJIT and the maximum offset that can be achieved at VJIT
- Percentage substitution with renewable energy that VJIT wants to achieve in a specified timeframe
- Key tasks that needs to be executed to achieve the renewable energy target
- Specific financial break up for each of the projects highlighting the amount required, available
 and the utilization status as on date
- A regular review mechanism to ensure progress along the lines of the roadmap should be framed
- The roadmap should also highlight important milestones/key tasks, anticipated bottlenecks & proposed

Renewable energy roadmap should be used as a base to frame GHG emissions reduction target It is suggested to use the developed renewable energy roadmap to correlate the GHG reduction that each of the renewable energy project will achieve. This approach will provide a base to set targets for reduction in GHG emissions. The action plan for renewable energy will shoulder the action plan for GHG emissions reduction and work towards achieving carbon neutrality.



Explore the option of other onsite and offsite renewable energy projects

The renewable energy field has been witnessing many private investors due its increased market demand and attractive policies in many states. There are Renewable Energy Independent Power Producers (RE IPPs) who have installed RE based power plants like wind, small hydro and solar PV. GOC can consider having a long-term power purchase agreement with these RE IPPs in purchasing fixed quantity of power for a period of 5 to 10 years.

Evolve a system to monitor the implementation of various GHG mitigation opportunities

VJIT has an action plan to reduce its GHG emissions. VJIT should also evolve a system to monitor the implementation of various GHG mitigation opportunities. It is recommended to use a Gantt chart to mark out the action plan for the activities and track its implementation. Gantt chart will serve as an excellent way to instantly monitor and comprehend all different tasks in one place which would ease tracking of implementation.



Install 25 kWp of Solar rooftop in VJIT campus

VJIT has already installed 100 Kw solar rooftop. Renewable energy is one of the important steps to be taken up by the college to reduce their overall carbon footprint. Based on the details provided by VJIT team, the roof area has the capacity to hold 25 kW of solar panel. 25 kWp of solar rooftop can generate **36,500** units of electricity per year.

A Additionally, 25 kWp of solar rooftop can offset 29.93 MT CO2e per annum.

RESCO model for solar rooftop installation:

A Renewable Energy Service Company (RESCO) is an ESCO Energy service company which provides energy to the consumers from renewable energy sources. RESCO or BOOT model is about pay as you consume the electricity.

- Solar Power Plant is owned by the RESCO or Energy Company
- Customer must sign a Power purchase Agreement (PPA) with actual investor at mutually agreed tariff and tenure
- Customer only pays for electricity consumed
- RESCO developer is responsible for its annual operations & maintenance (O&M)
- The RESCO gets the benefit by selling the surplus power generated to the DISCOM



Solar Power Plant Source: www.bluebirdsolar.com



Install biogas plant at VJIT campus

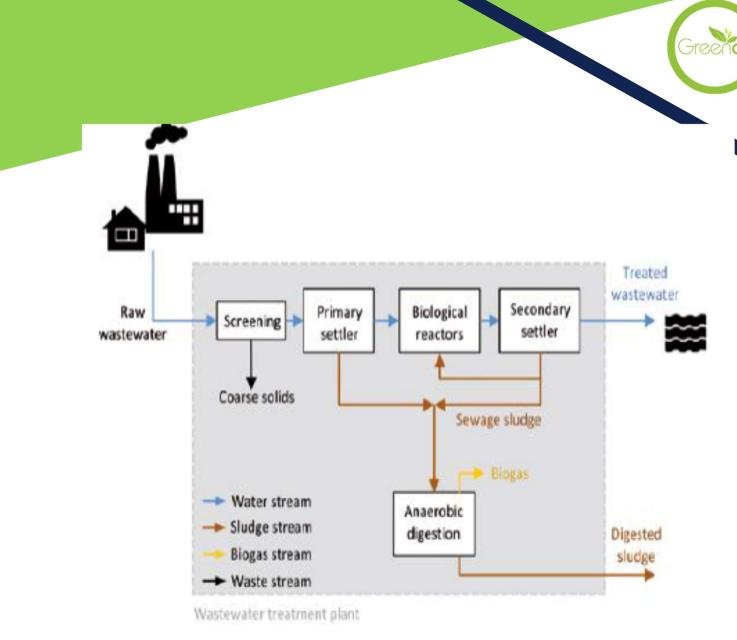
Presently, sewage water is being let out to the drain without treatment. An opportunity exists to generate biogas from the untreated sewage water and use the generated biogas to substitute LPG used in the college.

VJIT had used 3.40 MT of LPG. By generating biogas from sewage water, about 1.875 MT of LPG can be replaced which will result in carbon savings of 5.59 MT CO2e.

Biogas Production Potential of Wastewater

The sewage water is a useful waster as 1% of it in any quantity is a sludge which when subjected to anaerobic digestion will produce biogas. Wastewater is the effluent from household, commercial establishments and institutions, hospitals, industries and so on. Sewage water source contains large amount of organic material which can be efficiently recovered in as sludge which and when subjected to anaerobic digestion, the sludge produces methane gas (biogas).

Biogas is a mixture of gases containing 50-75% Methane, and 25-50%Carbon dioxide while 0-10% Nitrogen, 0-3% Hydrogen disulphide and 0-2% Hydrogen may be present as impurities which is produced by anaerobic digestion of organic material i.e. a sequential enzymatic breakdown of biodegradable organic material (Biomass) in the absence of oxygen. The process is usually carried out in a digester tank known as biodigester. Biogas is an important energy source used as cooking gas, to generate electricity, etc. thus producing biogas from wastewater is an efficient and sustainable waste management and renewable energy technique. One of the major environmental problems of the world today is waste management and wastewater constitutes a huge environmental problem to the society thus the need for wastewater treatment to recover and also recycle the recovered water for usage.



The physical process: this is the mechanical treatment of the water that involves removal of debris from the raw wastewater right from the point it enters the plant. The screening and primary settling of debris. Wastewater enters the treatment plant through the inlet chamber from where it is channeled to the coarse screen that removes solid waste.

The biological process: this involve the biotreatment of the sewage in the bioreactors. It is the heart of the treatment plant where a biological process takes place. The bioreactors of a treatment plant are usually large tanks consisting of several mammoth rotors and submersible mixers. While the rotor introduces atmospheric oxygen into the sewage, the submersible mixers keep the biomass in suspension thus several reactions takes place in the bioreactors.



From the bioreactor, the sewage enters the sedimentation tank. Here the biological process ends and sludge is separated from water such that the clean water is passed to the disinfection tank for disinfection and onward discharge for use while the sludge is removed by the returned activation sludge (RAS) pump that removes and sends part to the anaerobic digestion chamber while some are return to the anaerobic bioreactor for reactivation.

Production of biogas is an anaerobic digestion whereby microorganisms break down biodegradable material in the absence of oxygen to produce methane/carbon dioxide used to generate electricity and heat. Sludge from the treatment plant (primary and activated sludge) is the main feedstock (biodegradable organic matter) in the biogas production plant of a wastewater treatment plant and the biogas production process involves series of steps. The combine sludge resulting from primary and secondary water treatment is gathered, sieved and thickened to a dry solids content of up to 7% before entering the digesters. Optionally, the sludge can be pretreated by disintegration technologies with the aim to improve the gas yield. In the anaerobic digestion process, the sludge is pumped into the anaerobic continuously stirred tank reactors where digestion takes place.

In the process, microorganisms break down part of the organic matter that is contained in the sludge and produce biogas, which is composed of methane, carbon dioxide and trace gases. The raw biogas produced is dried and hydrogen sulphide and other trace substances removed and burned in burners after treatment. The digested sludge is dewatered, and the water reintroduce into the treatment plant while the remaining undigested matter used for organic fertilizer.



Calculations:

Sewage water available per day : 10 KL

Sludge in 10KL of sewage water : 1% (100 kg)

From 6kg of organic waste : 1 kg of biogas can be produced

Therefore, from 100 kg : 16.66 kg of biogas can be produced

Kg of biogas : 0.45kg of LPG

Per day equivalent LPG production : 7.5 kg per day

Annual LPG production for 250 days : 1875 kg

No. of 19 kg LPG cylinders that can be substituted: 98 cylinders

Cost of 19 kg cylinder : Rs. 1350 / cylinder

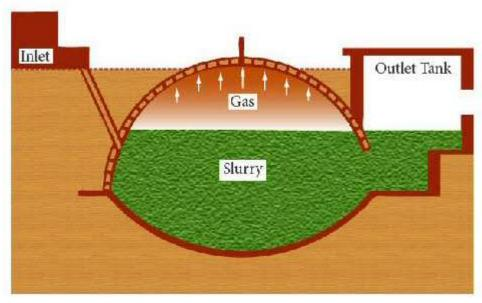
Savings : 98 cylinders X Rs. 1350 / cylinder

: Rs. 1, 32, 300 / annum

Investment : Rs. 4, 00, 000

Payback : 36 months (3 years)

Annual emission reduction potential : 5.59 T CO2





ENERGY EFFICIENCY

Annual energy consumption of VJIT campus is 296261 units. There are major blocks in the campus which consumes energy for their operation. Major energy consumers are:

- 1. Air conditioners
- 2. Fans
- 3. Lighting

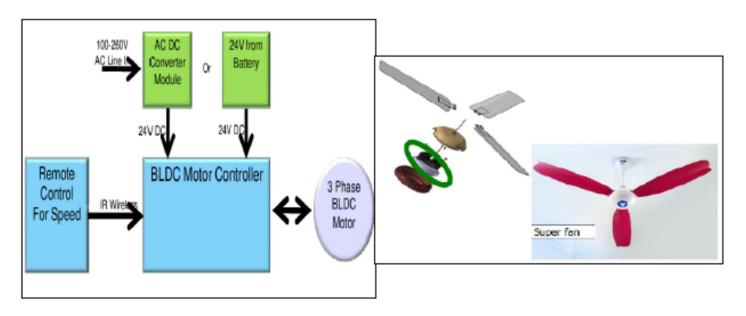
Replace Conventional Ceiling Fans with Energy Efficient BLDC Fans

During the Energy Audit at VJIT, a detailed study was carried out to identify the potential for replacing the existing ceiling fans with BLDC super fans. There are 1552 fans operating in VJIT campus.

Instead of 5 star ceiling fans, latest technology BLDC fans which consume only 30W can be installed in the newly constructed building. A brushless DC (BLDC) motor is a synchronous electric motor powered by direct-current (DC) electricity and having an electronic commutation system, rather than a mechanical commutator and brushes. A BLDC motor has an external armature called the stator, and an internal armature called the rotor.

The rotor can usually be a permanent magnet. Typical BLDC motor-based ceiling fan has much better efficiency and excellent constant RPM control as it operates out of fixed DC voltage. The proposed BLDC motor and the control electronics operate out of 24V DC through an SMPS having input AC which can vary from 90V to 270V. The operational block diagram of a BLDC motor is as follows:





Calculations:

With the replacement of existing ceiling fans with Super Fans the energy consumption is likely to reduce by 60% per fixture. Considering 1000 fans being replaced with super-efficient BLDC fans, 50 kW can be saved. Considering the average operating hours to be 2000 and unit cost as Rs. 7.50, the calculations are as follows:

Total no. of fans in college : 1550

No. of fans considered for calculation : 1000

Energy consumption per fan : 80 W

Total energy consumption of fans : 80W X 1000 fans

: 80 kW

Super-efficient BLDC fans energy consumption : 30 W

Savings from 70W to 30 W : 60%

Total savings in fans energy consumption : 50 kW



Savings per year : 50 kW X 2000 hrs X Rs. 7.50 / unit

: Rs. 7,50,000

Investment : Rs. 10, 00, 000

: 1.3 years

Annual emission reduction potential : 82 T CO2

Install Air conditioners energy saver for spilt air conditioners:

Present status: As per the data obtained from VJIT team, the campus 120 air conditioners operating 8 hours a day.

Observation: With the data collected we observed varying operating hours of AC's based on the interaction with the local user. Based on the extensive observation it can be assumed that each fixture id being operated for 2000 hours in the buildings.

Recommendation:

We recommend installing "Airtron", an energy saver that can be installed at every individual unit of AC. The Airtron is the world's most advanced AC SAVER, with all the controls of a Precision AC. The Airtron's dual sensors reference the Room and Coil & Ambient Temp, and uses complex, multiple algorithms in a "closed -loop circuit" to reduce the Compressor Run-Time, to ensure the high savings while maintaining and displaying the Set temperature accurately. The Airtron is Programmable for geographical location and climate and adapts automatically to changes in season and ambient conditions.

This unique device has been developed on Patent-Published technology and approved by leading MNC'S, PSU'S and Govt. Departments. The Airtron is validated by EESL (Energy Efficiency Services Ltd.), Ministry of Power, Government of India, for 44% savings. The Airtron has been validated on



all AC's- Inverters, 5 Star, Splits, Multi-Splits, Packages, ducts, Windows, Cassettes from 1.0 - 20.0 TR, LG ltd, Videocon Ltd, Tata Communications, L&T, Nestle, Ashok Leyland etc. The AIRTRON comes with a Remote for setting the Room Temperature, and in a Non-Flammable Polycarbonate Enclosure, with SMPS Power Supply, to tolerate w ide Voltage and Current fluctuations, Surges, Spikes and Sags.

In our case, Airtron installation can reduce the energy consumption of each fixture by 15% on a conservative basis. For a total energy consumption, for air conditioners, as 20 units per hour, 3 units per hour can be saved. It is recommended to install Airtron energy saver in a phase wise manner preferably in the batches of 10 units.

Saving Calculation: Considering the operating hours to be 2000 and unit cost as Rs 7.50/-.

Monetary annual savings : Rs 45,000/-

• Total investment : Rs 80,000/-

Payback period : 22 months (2 years)

Annual emission reduction potential : 4.92 MT CO2





Replace Conventional Lamps with LED Lamps

As per the data submitted, the total number of all the lighting fixtures installed are 1153 tube lights. The details are as under:

Types of fixtures	40 W Tube
No of fixtures	1153
No of hours in Operation	2000

The campus should be keen in harnessing the day lighting available thereby reducing the use of artificial lighting.

Based on the occupancy, monitoring should be ensured to reduce excessive consumption of energy.

Major savings in energy through lighting fixtures can be achieved by replacing all the above existing fixtures with LED's meeting the required LUX levels. The LED's being less energy consuming while maintaining the equivalent lux is the more sustainable option. The replacement of lighting fixtures should be done as per failure replacement policy i.e. change the old fixture with LED when it fails

Advantages of LED

• Lower energy consumption: The energy consumption of LEDs is low when compared to the other conventional sources for the same amount of Lumen output.

Performance comparison of different type lights

Type of Lamp	Lumen/ Watt	CRI	Life hours
HPSV lamps	90-120	Bad (22-25)	15,000- 20,000
Metal Halide Iamps	65-00	Good (65- 90)	18,000
LED lamps	100-150	Very Good (> 80)	10,000 – 12,000



- **High S/P ratio**: LEDs have higher scotopic/photopic ratio (S/P ratio). The eye has two primary light sensing cells called rods and cones cones function in day light and process visual information whereas rods function in night light. The cone dominated vision is called photopic and the rod dominated vision is called scotopic. The S/P ratio indicates the measure of light that excites rods compared to the light that excites cones. In office environments, illumination is more effective if the S/P ratio is high as it is under scotopic region. LEDs hence are ideally suited for these applications as they have a high S/P ratio.
- Longer life-time: LEDs have longer life time of around 1,00,000 hours. This is equivalent to 11years of continuous operation or 22 years of 50% operation.
- Faster switching: LED lights reach its brightness instantly upon switching and can frequently be switched on/off without reducing the operational life expectancy.
- Greater durability and reliability: As LEDs are solid-state devices and uses semi-conductor
 material; they are sturdier than conventional sources that use filaments or glass. LEDs can also
 withstand shock, extreme temperatures and vibration as they don't have fragile materials as
 components.
- Good Colour Rendering Index (CRI): The color rendering index, i.e., measure of a light sources' ability to show objects as perceived under sunlight is high for LEDs. The CRI of natural sunlight is 100 and LEDs offer CRI of 80 and above.
- LED offers more focused light and reduced glare. Moreover, it does not contain pollutants like mercury. LED technology is highly compatible for solar lighting as low-voltage power supply is enough for LED illumination.



Calculations are as follows:

Existing Lighting Fixtures	40 W Tube
Existing power consumption (kW)	46 kW
Proposed LED Wattage (W)	15
LED power consumption (kW)	17 kW
Energy saving (kW)	28 kW
Operating hours	2000

Annual monetary savings : Rs 4,20,000/-

Investment needed : Rs 6,00,000/-

Payback period : 1.50 Years

Annual Emission reduction potential : 45 MT of CO2

Conclusion

VJIT has initiated few energy efficiency activities in their campus. While CII appreciates the plant team for their efforts, we would like to emphasize that opportunity exists to further reduce the energy consumption. Installation of renewable energy is to be given major focus. We in CII are sure that all the recommendations mentioned in the report will be implemented by VJIT team and the overall environmental performance of the campus will be improved.



List of Vendors

Equipment	Supplier Name	Contact Person	Mail Address	Contact Number
AC Energy Saver	Gloabtel Convergence Ltd	Mr Chirag Morakhia	chirag@gloabtel.com	9324176440
AC Energy Saver	Magnatron International	Mr Kishore Mansata	indiaenergysaver@gmail.com	9748727966
BLDC Ceiling Fans	Atomberg Technologies Pvt Ltd	Ms Roshni Noronha	roshninoronha@atomberg.com	9987366655
BLDC Ceiling Fans	Versa Drives	Mr Sathish	sathish@versadrives.com	94885 94382
LED	Havells India Ltd	Mr. Sunil Sikka	sunil.sikka@havells.com	0120- 4771000
LED	Kwality Photonics Pvt. Ltd.	Mr. K. Vijay Kumar Gupta	kwality@kwalityindia.com	+ 91 40 2712 3555
LED	OSRAM Lighting Pvt. Ltd.	Mr Nitin Saxena	N.saxena@osram.com	+91 124 626 1300
LED	Reckon Green Innovations Pvt Ltd	Mr Krishna Ravi	krishna@reckongreen.com	9985333559